


PENDULUM-TYPE WEIGHING ASSEMBLY FOR HIGH ACCURACY APPLICATIONS

capacities 2t -10t



The T95 weighing assembly comprises a stainless steel high accuracy load cell, complete with a tough mounting accessory in painted alloy steel (available as an option in stainless steel).

The T95 is most suitable for high accuracy applications where movement or vibration is present, e.g. mixers, agitators, catalyst vessels, weighing platforms, axle weighers and vehicle weigh-in-motion (WIM) systems. The T95 load cell is also available with ATEX and IECEx approval certification for all gas and dust zones. Barriers are not required for use in gas zone 2 or dust zones 20, 21, 22.

For applications in aggressive environments where stress corrosion or acid attack is a concern, a special Parylene coating can be specified as an option. Also available is an optional High Temperature variant, for continuous operation up to 150°C.

- Stainless steel load sensor
- Fully welded and hermetically sealed construction to IP68/IP69K
- Simple installation
- Load cell is always in tension
- OIML C3 (3000 divisions) approval

- Tough and durable painted mounting accessory, with Stainless Steel option
- 5 year warranty
- Integral lift-off prevention
- Ideal in mixer and vibrating applications
- Unique damping feature

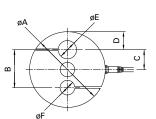




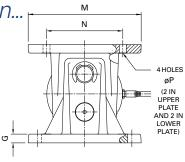


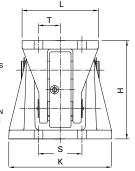
T95

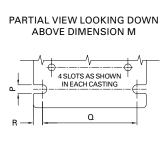












T95 Load Cell ATEX and IECEx Certification

	Cert.	Code	Safety Parameters	Key Points
	ATEX	II 1 GD Ex ia IIC T6 Ga Ex ia IIIC T70°C Da -20°C ≤ Ta ≤ +40°C	Ui=30 V, Pi=1.3 W Ci=2.4 nF, Li=8 μH	Suitable for all dust and gas zones but requires safety barriers. Refer to ATEX certificate for further details.
	IECEx	Ex ia IIC T6 Ga Ex ia IIIC T70°C Da -20°C ≤ Ta ≤ +40°C		
	ATEX	II 3 G Ex nA IIC T6 Gc -20 °C ≤ Ta ≤ +60 °C	Ui=30 V, Pi=1.3 W Ci=2.4 nF, Li=8 μH	Suitable for Gas zone 2 only. No safety barriers are required. Refer to ATEX certificate for further details.
	ATEX	II 1 D Ex ta IIIC T80°C Da -20 °C ≤ Ta ≤ +60 °C	Um=18 V	Suitable for all Dust zones: 20, 21, 22. No safety barriers are required. Excitation voltage must be below 18V. Refer to ATEX certificate for further details.

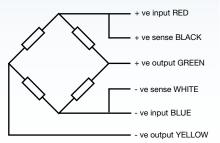
T95 Load Cell

	Load cell specification	Units
Load Cell Capacities (E _{max})	2000, 5000, 10000	kg
Accuracy Class	3000	n.OIML
Rated Output (S _n)	2	mV/V ± 0.25%
Combined Error	< ± 0.017	% S _n
Non-repeatability	< ± 0.015	% S _n
Temperature Effect on Zero Balance	< ± 0.002	% S _n / °C
Temperature Effect on Span	< ± 0.0012	% S _n / °C
Compensated Temperature Range	-10 to +40	°C
Operating Temperature Range	-40 to +80	°C
Safe Overload	150	% E _{max}
Ultimate Overload	300	% E _{max}
Zero Balance	< ± 2	% S _n
Input Resistance	380	Ω ± 30
Output Resistance	350	Ω ± 5
Insulation Resistance	> 5000	MΩ @ 100V
Recommended Supply Voltage	5 - 15	V
Maximum Supply Voltage	15	V
Environmental Protection	IP68 / IP69K	
Cable Length	10	m
Cable Material	Polyurethane	
Nominal Shipping Weight - load cell	4	kg
Nominal Shipping Weight - accessory	14	kg

Dimensions

Dimension	Value
Α	137
В	65.3
С	34.3
D	34.2
Е	32.6
F	26.1
G	15
Н	174
J	40
K	182
L	135
M	200
N	135
Р	16
Q	168
R	16
S	70
T	35

Dimensions in mm



Electrical Connections

Via 6-core, 5.7mm outer diameter, screened Polyurethane cable (halogen free) Screen not connected electrically to load cell.

Construction

T95 Load cell:

High strength stainless steel, type 17-4PH

LA95 Mounting accessory - 2 options:

- Alloy steel, durable painted finish (black) Loading shafts: zinc plated alloy steel / corrosion resisting hardened stainless steel, type 17-4PH
- Screws and circlips: zinc plated alloy steel
- Stainless steel
- Loading shafts: both are corrosion resisting hardened stainless steel, type 17-4PH
- Screws and circlips: stainless steel

DISTRIBUTED BY:



THAMES SIDE SENSORS LTD

Unit 10, io Trade Centre, Deacon Way, Reading, Berkshire RG30 6AZ, UK

+44 (0) 118 941 1387 +44 (0) 118 941 2004 fax:

sales@thames-side.co.uk www.thames-side.com

Issue: T95.11.21

Our policy is one of continuous product enhancement. We therefore reserve the right to incorporate technical modifications without prior notification.







